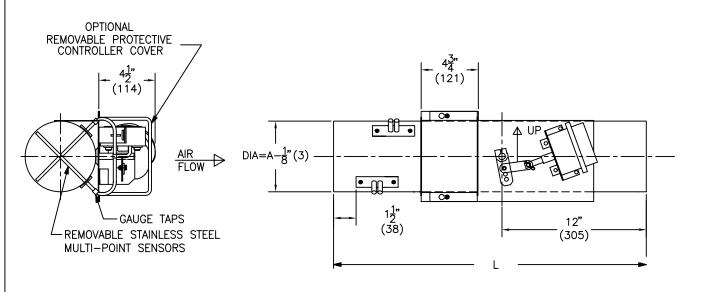
price®

Submittal Sheet



UNIT			S.I. UNITS mm		IMPERIAL UNITS in.	
SIZE	L/S RANGE	CFM RANGE	A	L	A	L
6	38 - 212	80 - 450	152		6	
7	52 - 307	110 - 650	178	660	7	26
8	76 - 378	160 - 800	203		8	
9	94 - 496	200 - 1050	229	711	9	28
10	127 - 637	270 - 1350	254	711	10	28
12	165 - 991	350 - 2100	305	711	12	28
14	236 - 1510	500 - 3200	356	762	14	30
16	307 - 1888	650 - 4000	406	762	16	30

NOTES:

- DUCT, WELDED CONSTRUCTION , 20 GA. TYPE 316L S.S.
- DAMPER FABRICATED , 20 GA. TYPE 316 S.S.
- DAMPER SHAFT , TYPE 316 S.S.
- DAMPER SHAFT BEARINGS & DAMPER GASKET , TEFLON.
- CONTROLLER/ACTUATOR MOUNTING BRACKET , TYPE 304 S.S.
- PNEUMATIC ACTUATOR SUPPLIED & MOUNTED BY PRICE.
- ACTUATOR WILL BE SUPPLIED AS ILLUSTRATED ON RIGHT HAND SIDE UNLESS SPECIFIED OTHERWISE.

- GAUGE TAPS ARE STANDARD.
- CLEAN, DRY, 20 PSI (138 KPa) CONTROL AIR REQUIRED.
- REMOVABLE MULTI-POINT SENSOR , TYPE 316 S.S.

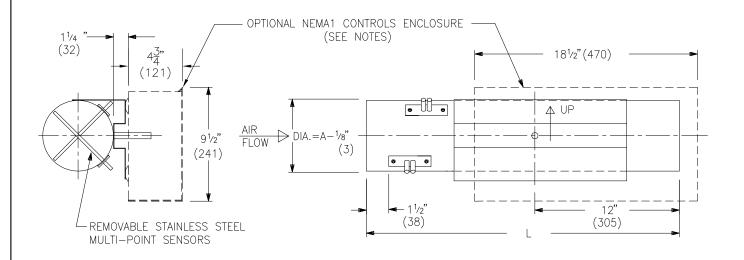
OPTIONS:

- OTHER PNEUMATIC ACTUATORS SUPPLIED & MOUNTED BY PRICE.
- PNEUMATIC ACTUATOR SUPPLIED BY CONTROL CONTRACTOR & MOUNTED BY PRICE.
- REMOVABLE CONTROLLER COVER , 20 GA. TYPE 304 S.S.
- REMOVABLE CONTROLLER COVER , 20 GA. ZINC COATED STEEL

ALL METRIC DIMENSIONS ()	ARE SOFT CONVERTED. IMPERIAL	DIMENSIONS ARE CONVERTED	TO METRIC A	ND ROUNDED TO	THE NEAREST MILLIMETER.
PROJECT:					Jrice [®]
ENGINEER:				86-	
CUSTOMER:				222510	CONTROL VALVE
SUBMITTAL DATE:	SPEC. SYMBO	DL:		NOV 2001	PRESSURE INDEPENDENT



Submittal Sheet



UNIT			S.I. UNITS mm		IMPERIAL UNITS in.	
SIZE	L/S RANGE	CFM RANGE	А	L	А	L
6	38 - 212	80 - 450	152		6	
7	52 - 307	110 - 650	178	660	7	26
8	76 - 378	160 - 800	203		8	
9	94 - 496	200 - 1050	229	711	9	28
10	127 - 637	270 - 1350	254	711	10	28
12	165 - 991	350 - 2100	305	711	12	28
14	236 - 1510	500 - 3200	356	762	14	30
16	307 - 1888	650 - 4000	406	762	16	30

NOTES:

- DUCT, WELDED CONSTRUCTION , 20 GA. TYPE 316L S.S.
- DAMPER FABRICATED , 20 GA. TYPE 316 S.S.
- DAMPER SHAFT , TYPE 316 S.S.
- CONTROLS ENCLOSURE MOUNTING BRACKET , TYPE 304 S.S.
- REMOVABLE MULTI-POINT SENSOR , TYPE 316 S.S.

OPTIONS:

CONTROLS ENCLOSURE , 22 GA. ZINC COATED STEEL SUPPLIED BY PRICE.

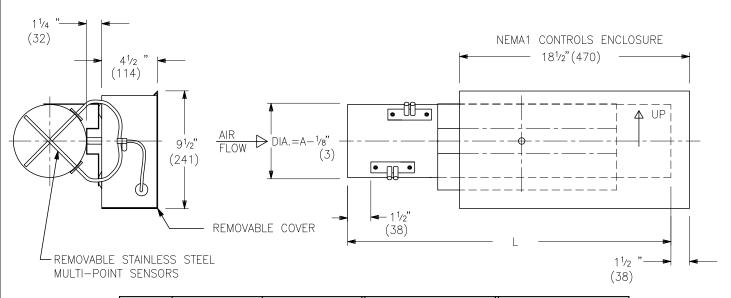
CONTROLS ENCLOSURE , 20 GA. TYPE 304 S.S. SUPPLIED BY PRICE.

- DISCONNECT SWITCH.
- BRASS AIRFLOW SENSOR GAUGE TAPS.

ALL METRIC DIMENSIONS ()	ARE SOFT CONVERTED. IMPERIAL DIMENSIONS ARE CONVE	RTED TO METRIC AND ROUND	DED TO	THE NEAREST MILLIMETER.
PROJECT:				JLIG6.
ENGINEER:		Be	5	LDV5000 AIR VOLUME
CUSTOMER:		2225	512	CONTROL VALVE
SUBMITTAL DATE:	SPEC. SYMBOL:	2013/0	06/03	DIGITAL CONTROL BY OTHERS



Submittal Sheet



UNIT			S.I. UNITS mm		IMPERIAL UNITS in.	
SIZE	L/S RANGE	CFM RANGE	A	L	A	L
6	38 - 212	80 - 450	152		6	
7	52 - 307	110- 650	178	660	7	26
8	76 - 378	160 - 800	203		8	
9	94 - 496	200 - 1050	229	711	9	28
10	127 - 637	270 - 1350	254	711	10	28
12	165 - 991	350 - 2100	305	711	12	28
14	236 - 1510	500 - 3200	356	762	14	30
16	307 - 1888	650 - 4000	406	762	16	30

NOTES:

- DUCT, WELDED CONSTRUCTION , 20 GA. TYPE 316L S.S.
- DAMPER FABRICATED , 20 GA. TYPE 316 S.S.
- DAMPER SHAFT , TYPE 316 S.S.
- DAMPER SHAFT BEARINGS & DAMPER GASKET , TEFLON.
- CONTROLS ENCLOSURE MOUNTING BRACKET , TYPE 304 S.S.
- CONTROLS ENCLOSURE , 22 GA. ZINC COATED STEEL.
- UNIT IS PRESSURE INDEPENDENT.
- CONTROLS ASSEMBLY WILL BE SUPPLIED AS ILLUSTRATED ON RIGHT HAND SIDE UNLESS SPECIFIED OTHERWISE.

- PRICE CONTROLS FACTORY MOUNTED.
- PRICE THERMOSTAT FIELD MOUNTED.
- REMOVABLE MULTI-POINT SENSOR , TYPE 316 S.S.
- LINE VOLTAGE MUST NOT EXCEED 277 VAC.

OPTIONS:

- □ NEMA1 CONTROLS ENCLOSURE , 20 GA. TYPE 304 S.S.
- DISCONNECT SWITCH

PROJECT:		Price [®]			
ENGINEER:			BG		
CUSTOMER:			222354	AIR VOLUME CONTROL VALVE	
SUBMITTAL DATE:	SPEC. SYMBOL:		2011/04/15	LABORATORY APPLICATIONS PRICE CONTROLS	